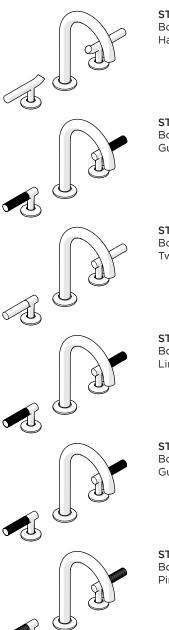
STYLE No. BLS210, BLS22A, BLS22B, BLS22C, BLS22D, BLS22E

Bond Gooseneck Lavatory Faucet with Lever Handles

STYLE No. BLS230, BLS24A, BLS24B, BLS24D, BLS25C

Bond Gooseneck Lavatory Faucet with Knob Handles



STYLE No. BI S210

Bond Solo Series Gooseneck Lavatory Faucet with Lever Handles

- STYLE No. BLS200 Bond Gooseneck Lavatory Faucet (Less Handles) STYLE No. BI H010
 - Bond Solo Series Lever Handle

STYLE No. BI S22A

Bond Tandem Series Gooseneck Lavatory Faucet with Guilloche Lines Lever Handles

- **STYLE No.** BL \$200 Bond Gooseneck Lavatory Faucet (Less Handles)
- STYLE No. BLH02A Bond Tandem Series Guilloche Lines Lever Handle

STYLE No. BLS22B

Bond Tandem Series Gooseneck Lavatory Faucet with Two-Tone Lever Handles

- **STYLE No.** BL \$200 Bond Gooseneck Lavatory Faucet (Less Handles)
- STYLE No. BLH02B Bond Tandem Series Two-Tone Lever Handle

STYLE No. BLS22C

Bond Union Series Gooseneck Lavatory Faucet with Guilloche Link Lever Handles

- STYLE No. BL S200 Bond Gooseneck Lavatory Faucet (Less Handles)
- STYLE No. BLH02C Bond Union Series Guilloche Link Lever Handle

STYLE No. BL S22D

Bond Union Series Gooseneck Lavatory Faucet with Enamel Guilloche Lines Lever Handles

- STYLE No. BL S200 Bond Gooseneck Lavatory Faucet (Less Handles)
- STYLE No. BLH02D Bond Union Series Enamel Guilloche Lines Lever Handle

STYLE No. BL S22E

Bond Union Series Gooseneck Lavatory Faucet Guilloche **Pinstripe Lever Handles**

- STYLE No. BL S200 Bond Gooseneck Lavatory Faucet (Less Handles) STYLE No. BLH02E
- Bond Union Series Guilloche Pinstripe Lever Handle

























STYLE No. BL S230

Bond Solo Series Gooseneck Lavatory Faucet with Knob Handles

- STYLE No. BLS200 Bond Gooseneck Lavatory Faucet (Less Handles)
- STYLE No. BKH030 Bond Solo Series Knob Handle

STYLE No. BI S24A

Bond Tandem Series Gooseneck Lavatory Faucet with Guilloche Lines Knob Handles

- **STYLE No.** BL \$200
- Bond Gooseneck Lavatory Faucet (Less Handles) STYLE No. BKH04A
- Bond Tandem Series Guilloche Lines Knob Handle

STYLE No. BLS24B

Bond Tandem Series Gooseneck Lavatory Faucet with Two-Tone Guilloche Lines Knob Handles

- STYLE No. BL S200 Bond Gooseneck Lavatory Faucet (Less Handles) STYLE No. BKH04B
 - Bond Tandem Series Two-Tone Guilloche Knob Handle

STYLE No. BLS24D

Bond Union Series Gooseneck Lavatory Faucet with Enamel Guilloche Lines Knob Handles

- STYLE No. BLS200 Bond Gooseneck Lavatory Faucet (Less Handles)
- STYLE No. BKH04A Bond Tandem Series Guilloche Lines Knob Handle STYLE No. BKHOOD
 - Bond Union Series Enamel Index

STYLE No. BLS25C

Bond Union Series Gooseneck Lavatory Faucet with Guilloche Link Knob Handles

- STYLE No. BLS200 Bond Gooseneck Lavatory Faucet (Less Handles)
- STYLE No. BKH05C Bond Union Series Guilloche Link Knob Handle

STYLE No. BLS210, BLS22A, BLS22B, BLS22C, BLS22D, BLS22E

STYLE No. BLS230, BLS24A, BLS24B, BLS24D, BLS25C

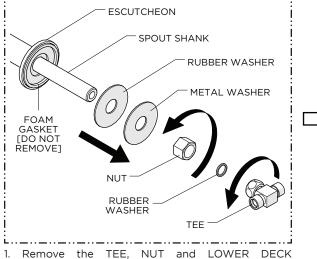
Bond Gooseneck Lavatory Faucet with Lever Handles

Bond Gooseneck Lavatory Faucet with Knob Handles

IMPORTANT:

- > To ensure this product is installed properly, you must read and follow these guidelines.
- > The owner/user of this product must keep this information for future reference.
- > This product must be installed by a professional licensed contractor.
- > Be sure your installation conforms to federal, state, and local codes. In the State of Massachusetts, all installations must comply with the rules and regulations set forth within 248 CMR.
- > Inspect this product to ensure you have all the parts required for proper installation.
- > Product is sold partially assembled but shown fully disassembled for illustrative and service purposes only.
- > **CAUTION:** Use only a strap wrench or protected/smooth-jaw wrench on ANY finished surface.
- > CAUTION: This product is supplied with a DRAIN that is NOT compatible with SINKS that have a 1-1/2" [38mm] drain hole. A 1-3/4" drain hole is **REQUIRED**.
- > The use of certain plumber's putty may stain stone or tile surfaces.
- > If further assistance is required, please contact Product Support at 1-800-927-2120 Monday through Friday, 8am - 6pm EST.
- > Refer to the separate Service Parts Documents for available replacement parts.

HNICAL DETAILS:	
DETAIL	SPECIFICATION
DECK THICKNESS MAXIMUM	1-11/16" [43mm]
DECK THICKNESS MINIMUM	1/4" [6mm]
DRAIN DEPTH MAXIMUM	2-5/8" [67mm]
DRAIN DEPTH MINIMUM	3/8" [10mm]
DRAIN HOLE DIAMETER	Ø1-3/4" [44mm]
DRAIN STYLE	PUSH-TOUCH
FITTINGS HOLE DIAMETER	Ø1-3/8" [35mm]
HANDLE SPREAD MAXIMUM	12" [305mm]
HAND SPREAD MINIMUM	8" [203mm]
HANDLE TURN ANGLE	QUARTER TURN
INLET CONNECTION	1/2" MALE WITH SUPPLY NUT
SPOUT REACH	6-7/16" [164mm]
WATER PRESSURE MAXIMUM	85psi [6.0 bar]
WATER PRESSURE MINIMUM	20psi [1.5 bar]
WATER PRESSURE RECOMMENDED	45psi [3.0 bar]



NOTE: Do NOT remove the FOAM GASKET beneath the ESCUTCHEON or discard the FIBER WASHER provided with the TEE.

TRIM CONNECTOR

FOAM

WASHER

RUBBER &

SPACER.

SIDEBODY

METAL WASHERS,

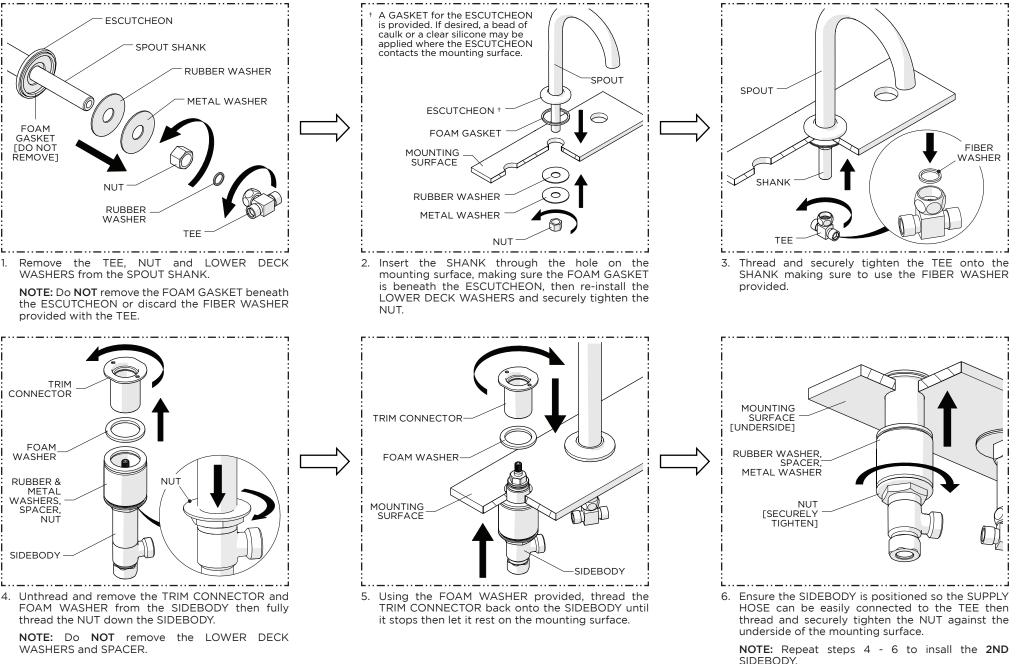
NUT



Bond Gooseneck Lavatory Faucet with Lever Handles

STYLE No. BLS230, BLS24A, BLS24B, BLS24D, BLS25C

Bond Gooseneck Lavatory Faucet with Knob Handles



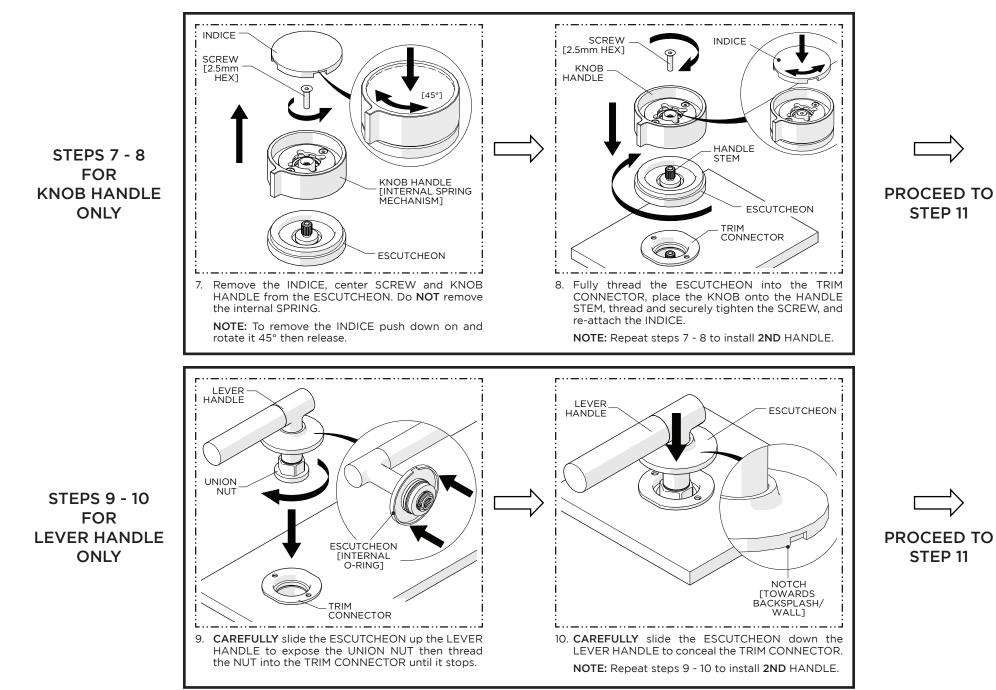
PAGE 3 OF 6 | UPDATED ON 3.05.2020

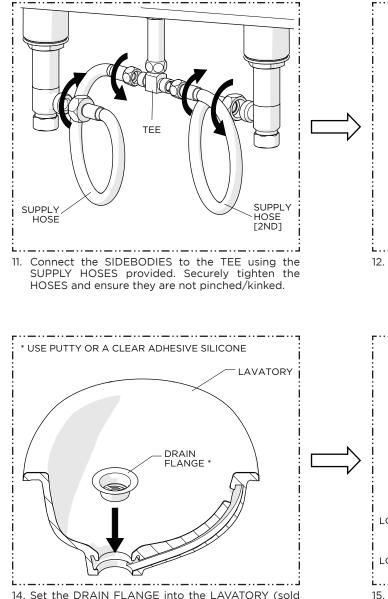
STYLE No. BLS210, BLS22A, BLS22B, BLS22C, BLS22D, BLS22E

Bond Gooseneck Lavatory Faucet with Lever Handles

STYLE No. BLS230, BLS24A, BLS24B, BLS24D, BLS25C

Bond Gooseneck Lavatory Faucet with Knob Handles





14. Set the DRAIN FLANGE into the LAVATORY (sold separately) using putty or a clear adhesive silicone.

STYLE No. BLS210, BLS22A, BLS22B, BLS22C, BLS22D, BLS22E

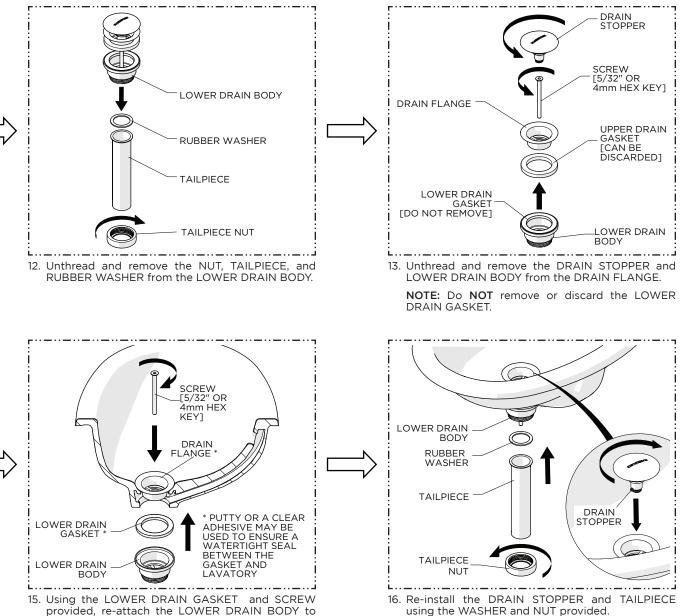
Bond Gooseneck Lavatory Faucet with Lever Handles

the FLANGE. Ensure the GASKET makes a full seal on the underside of the LAVATORY then securely

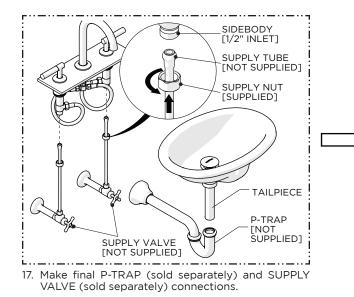
tighten the SCREW.

STYLE No. BLS230, BLS24A, BLS24B, BLS24D, BLS25C

Bond Gooseneck Lavatory Faucet with Knob Handles



$\label{eq:water} WATERWORKS\\ \textbf{INSTALLATION GUIDELINES}\\$

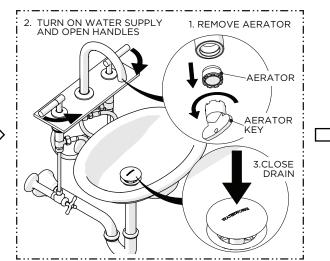


STYLE No. BLS210, BLS22A, BLS22B, BLS22C, BLS22D, BLS22E

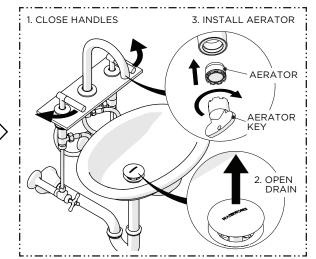
Bond Gooseneck Lavatory Faucet with Lever Handles

STYLE No. BLS230, BLS24A, BLS24B, BLS24D, BLS25C

Bond Gooseneck Lavatory Faucet with Knob Handles



18. Remove the AERATOR, turn on the water supply and open the HANDLES to flush out the supply lines, and inspect all connections for leaks then close the DRAIN to ensure it functions properly.



19. Close the HANDLES, open the DRAIN to drain the water, and re-install the AERATOR.