

4-580



## PRODUCT FEATURES

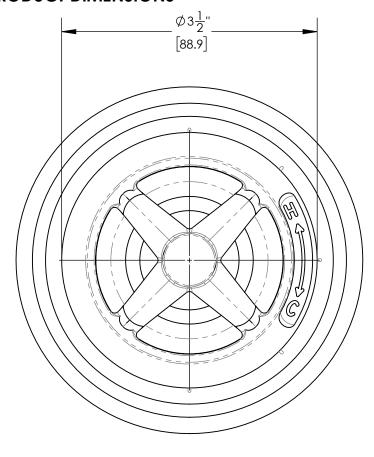
- Style: Transitional
- Collection: Works
- Temperature Controlled Pressure Balance
- Cross Handle

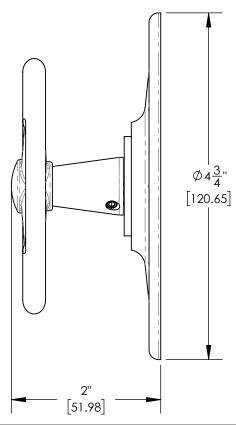
.

## **TECHNICAL DETAILS**

ADA Compliance: No Access Hole Diameter: 5" Handle Turn Angle: 115° Installation Type: Wall Mounted Primary Material: Brass Valve Material: Ceramic

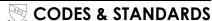
## ■ PRODUCT DIMENSIONS





www. phylrich.com

1261 Logan Avenue, Costa Mesa, California 92626. Phone: 714.361.4800 Fax: 714.617.3120



ASME A112.181/ CSA B1251, ASME 112.18.2/ CSA B125.2, ANSI NSF, CEC